





Marvin Signature® Collection

DESIGNED FOR THE BEST COASTAL VIEWS, ENGINEERED FOR THE WORST COASTAL WEATHER

Built for the most exacting architects, builders, and homeowners, Marvin Coastline doors, previously known as SIW, combine a beautiful aesthetic, design flexibility, and a rigorous impact performance to help fulfill even the most ambitious visions for coastal homes. Coastline doors feature narrow sightlines and a clean aesthetic that will complement a wide range of architectural styles, and you can personalize your design with a custom color, a beautiful wood grain finish, or by creating a unique pattern of divided lites. Coastline doors are available in expansive sizes allowing you to leverage stunning coastal views. The reinforced impact glass and extruded all aluminum frames meet the most stringent hurricane impact code requirements.

Designed and manufactured in Florida, Coastline products are available in select southeast coastal regions.

About Us

At Marvin, we're driven to imagine and create better ways of living, helping people feel happier and healthier inside their homes. We believe that our work isn't just about designing better windows and doors—it's about opening new possibilities for the people who use them.



TABLE OF CONTENTS

- 6 COASTLINE DOOR PORTFOLIO
- 8 BI-FOLD DOOR
- 9 MULTI-SLIDE DOOR
- 10 PIVOT DOOR
- 11 SWINGING FRENCH DOOR
- 12 DESIGN OPTIONS
- 6 DOOR HARDWARE



STYLE AND PERFORMANCE

Marvin Coastline doors promise a new possibility for your home. Experience everything life near the coast has to offer with an expansive Bi-Fold or Multi-Slide door featuring tandem rollers for smooth operation. Add a statement piece such as oversized Pivot door that seems to hover in mid air or customize a French door to complement both a modern or traditional aesthetic. If your home or business is threatened by a severe storm or hurricane, you can rest easy knowing that even your largest Coastline door will provide unsurpassed protection.









MULTI-SLIDE PIVOT SWINGING FREN

6

MARVIN SIGNATURE® COLLECTION



BI-FOLD

- Available in panel widths up to 3 feet 4 inches and up to 10 panels. Panel heights over 10 feet
- Panels can be configured to fit into a wall pocket
- Traffic door comes standard
- Multi-point locking system
- Available in outswing configuration



MULTI-SLIDE

- Available in panel widths up to 7 feet and up to 12 panels. Panel heights over 12 feet
- Two doors can be configured to meet in the center of an opening or at a 90-degree corner angle
- Panels can be configured to disappear into a wall pocket
- Sliding door panels equipped with quad-wheel rollers for smooth operation



MARVIN SIGNATURE® COLLECTION



PIVOT

- Available in widths up to 6 feet and heights up to 10 feet
- An exceptional design statement piece
- Unique operation and the ability to accommodate large openings
- When open, door panels seem to hover in midair
- Can be built with an all-glass panel or configured to match any style or décor
- Inswing and outswing doors available



SWINGING FRENCH

- Inswing available in widths up to 6 feet and heights
- Outswing available in widths over 8 feet and heights up to 12 feet
- Can be customized to complement both a traditional and modern aesthetic
- Flood interior spaces with additional light by surrounding your French door with impact resistant sidelights and transom windows
- Inswing and outswing doors available



10

MARVIN SIGNATURE® COLLECTION

MARVIN®


DESIGN OPTIONS



INTERIOR AND EXTERIOR FINISHES*

Coastline is available in eleven low-maintenance interior and exterior finishes that resist fading, peeling, and chalking even under the most extreme coastal conditions. Our palette includes five woodgrain finishes that deliver a natural warmth and beauty. Custom color options are also available.





SIMULATED DIVIDED LITES

Simulated divided lites replicate the look of individual panes while maintaining the advantages of a single pane of impact resistant glass, which is stronger and more energy efficient than multiple panes separated by muntin bars. Available in several profiles and custom configurations to meet an extensive range of design possibilities.



Coastline Outswing French door with Simulated Divided Lites

^{*} Interior/Exterior finish samples are approximate. Visit your local Marvin Coastline dealer to see finish samples or to learn more about creating a custom color.

MARVIN SIGNATURE" COLLECTION






GLASS OPTIONS*


All Coastline windows and doors are built with impact resistant glass that is engineered to stand up to the punishing winds and flying debris generated by tropical storms and hurricanes. Coastline offers several interlayer, laminated tinting options and decorative glass including Glue Chip, Rain, and Obscure that will increase privacy, reduce solar heat gain, and meet the requirements of Sea Turtle Conservation Codes. Specialty glass solutions for specific project needs like sound management are also available.

DECORATIVE GLASS



SCREENS

Features aluminum frames specifically engineered to stand up to coastal weather. Capture cool ocean breezes and take advantage of fresh air while preventing insects, pests, and floating debris like leaves and seeds from entering your home.



^{*} Several additional decorative glass options are available. Not all decorative and specialty glass is compatible with all products. Visit your local Marvin Coastline dealer for a recommendation on which glass is right for your project.

MARVIN SIGNATURE" COLLECTION

DOOR HARDWARE



DOOR HARDWARE

Coastline door hardware offers sleek and clean profiles that perfectly compliment the aesthetics of our Coastline doors. Designed for smooth and easy operation, even our largest door panels open and close with little effort. All Coastline door hardware is manufactured with durable, corrosion resistant metals, and the finishes are formulated to stand up to high humidity, salt spray, and the intense UV rays from the sun.



ARIA HANDLE

PRODUCT:

AVAILABLE FINISHES:
White • Black • Satin Nickel



ASHLAND HANDLE ARCH BACKPLATE

PRODUCT:
Swinging French
AVAILABLE FINISHES*:
Oil Rubbed Bronze • Satin Nickel



ASHLAND HANDLE CROWN BACKPLATE

PRODUCT:
Swinging French
AVAILABLE FINISHES*:
Oil Rubbed Bronze • Satin Nickel
Polished Brass



LADDER PULL

PRODUCT:
Pivot • Swinging French

AVAILABLE FINISHES*:
Matte Black • Brushed Stainless
Polished Stainless

RECTANGULAR PULL PRODUCT:

Pivot • Swinging French

AVAILABLE FINISHES*:

Matte Black • Brushed Stainless
Polished Stainless



PRODUCT:

AVAILABLE FINISHES:

White • Black • Bronze Satin Nickel PVD

DLE

PRODUCT: Multi-Slide

AVAILABLE FINISHES: White • Black • Satin Nickel

C-SHAPE HANDLE



FINISHES







Marvin products are designed to fit the diverse needs of architects, builders, and designers, and to improve a homeowner's sense of well-being by leveraging light, views, and air in those spaces where they spend the most time. For over a century, Marvin has imagined better ways of living through forward-thinking, people-first design.

MARVIN.COM

©2021 Marvin Lumber and Cedar Co., LLC. All rights reserved. ®Registered trademark of Marvin Lumber and Cedar Co., LLC.